



WWW.SHURTITE.COM

Installation Tool List Cargo Control **Traditional Flatbed Tarps Order Forms** Terms and Conditions

pgs. 16-28 pg. 29 pgs. 30-31 pg. 32 pgs. 33-44 pg. 45



HISTORY

Shur-Co® purchased Roll-Tite® in 2014, bringing it into their Flatbed Division, adding a retractable tarp system to their already wide array of lumber, steel, and custom tarp offerings and cargo control items.

With Shur-Co[®] adding the ShurTite[™] product to its family of products, the access and availability of retractable tarping systems, parts, and tarps is unmatched in the industry. Now, with 11 company-owned sales, service and distribution centers located in the United States and Canada, along with hundreds of Authorized Shur-Co[®] Dealers, you can be sure that service and support before and after your purchase is never very far away. Our entire team continues to improve and innovate and is ready to accommodate even your most specific requests.

COMPANY TIMELINE

- 1985 Bob Wass and Donny Legue are the first designers of the retractable tarping system.
- 1989 Roll-Tite® moves to Norwich from its original location in Tilsonburg.
- 2000 First group photo is taken, and the first show truck is shown in Louisville. (below)
- 2002 A second building is built in Norwich to accommodate 12 install bays, and 15 acres of farm land is purchased for a fenced-in trailer parking area.
- 2003 Roll-Tite® opened a shop in Louisville.
 Orders start picking up and they
 start shipping 5 units a week to this
- A building in Woodstock, Ontario is purchased to specifically be a tarp shop. Shops are also opened in Texas, Ohio, and Illinois.
- 2007 The first sectional unit called the "Max" is developed. This design proves faulty and is discontinued and replaced with the original one piece system.
- 2009 Roll-Tite® goes into recievership but is operating again within 3 months under the Vengrove investment group.
- **2011** Roll-Tite® moves into Brantford, Ontario.
- 2014 Shur-Co[®] acquires Roll-Tite[™], integrating the product line into the company's Flatbed division, rebranding it as ShurTite[™] an industry-leading retractable tarping system for flatbed trailers, drop deck trailers, straight trucks and specialty vehicles.
- Growth continues for Shur-Co®.
 Increased space at our North Dakota,
 Ohio and Illinois branches bring addition
 al ShurTite™ install capacity to those loca
 tions, while a new branch dedicated to
 ShurTite™ installation is opened in
 Sioux Falls. SD.
- As the ShurTite™ product line takes off for Shur-Co® in the Midwest, the Sioux Falls and Iowa operations are consolidated to a new full-service branch located in Vermillion, SD.



SERVICE CENTERS



SHURTITE™ SERVICE CENTERS:

World Headquarters SHUR-CO® of SOUTH DAKOTA 2309 Shur-Lok St., Yankton 877.474.8726

8//.4/4.8/26 FAX: 605.665.0501

SHUR-CO® of ILLINOIS 3993 E. Mueller Ave., Decatur **866.356.0246**

FAX: 217.877.8270

SHUR-CO® of VERMILLION 1212 N. Norbeck St., Vermillion **605.658.1020** FAX: 605.658.1022 SHUR-CO® of CANADA 490 Egin St., Unit #2 Brantford, Ontario N3S 7P8

800.265.0823 FAX: 519.715.3997

SHUR-CO® of NORTH DAKOTA 1746 4th Ave. NW, West Fargo

877.868.4488 FAX: 701.277.1283

SHUR-CO® of IDAHO 921 Garber St., Caldwell **208.455.1046** FAX: 208.459.1190

SHUR-CO® of OHIO 4676 Lynn Rd., Rootstown **866.356.0242**

FAX: 330.297.5599





SAFE, FAST, AND LIGHTWEIGHT

Our ShurTite™ system saves time and money, allowing easy 1-person operation in minutes. Operators are able to open and close the system from ground level reducing the risk of injury.

Lightweight and aerodynamic, the ShurTite[™] system adds just over 1,700 pounds to a standard 48-foot flatbed trailer, making it 30% lighter than competing retractable systems. It allows you to tarp and untarp your loads quickly and easily.

Kits have only an 8-foot footprint when fully retracted to front or rear. The patented cast aluminum corner design gives you a full inside cube's worth of loading space.

Because the entire system can be opened and closed from ground level, a ShurTite™ system eliminates the risk of falling and the need for costly safety equipment. Tensioners are easy to use, and the front lock is inside the wing extrusion where it stays clean and dry to ensure continuous reliable operation.

SUPERIOR FABRIC / CUSTOMIZABLE TARPING

By insisting on the highest-quality aluminum and tarp fabrics and adhering to strict manufacturing standards, we build systems tough enough to meet the needs of the most demanding applications. Choose from standard system heights of 72-inch, 84-inch, or 100-inch configurations for flatbed trailers and straight trucks – or allow our on-site engineering team to develop your idea into a practical, cost-effective custom retractable tarping system and ensure you get maximum loading height.

Each lot is lab tested for tear strength, abrasion resistance, and cold-temperature flexibility. Reinforced stitching adds strength at stress points, reducing the likelihood of tears.

Tarps are fabricated, depending on the type of trailer configuration, in ShurTite's Classic system – one complete tarp or our exclusive Magnum $^{\mathsf{TM}}$ system – made up of individual panels attached to special aluminum extrusions.

Permanent ink graphics or eye-popping digital images will turn your tarp into a moving billboard. There's no better investment than a ShurTite™ retractable tarp for years of reliable service and advertising impact.





SHURTITE™ BENEFITS









INCREASED SAFETY

Ground level operation with one point opening.

REDUCE WORKERS COMPENSATION

Less physical requirements, just one push of a button to retract tarp.

RETAIN DRIVERS

Less driver turnover with easy-to-operate tarp systems.

INCREASED PRODUCTIVITY

Time = Money Less time loading = More loads.

COMPARING THE SHURTITE™ TARPING SYSTEMS

FEATURES	CLASSIC	MAGNUM™	GEN3™	
Electric Front Release			Х	
Manual Front Release	Χ	X		
Flat, Modular Headboard		X	X	
Aerodynamic Headboard	X	X		
Dynamic Rear Tension w/ Spring Adjuster			X	
Winding Brace Tension	X	X		
Post and Ratchet	X	X		
Lok-Tite™ Front Release			X	
TiteTrax™		X *	X	
High-Quality 22-oz. Tarp	X	X	X	
1-Piece Tarp	X	X		
Sectional Tarp		X	X	
* Traditional Magnum™ track also available for the GEN3™ system.				

MAGNUM OPERATIONAL VIDEOS





ORDERING YOUR SHURTITE™ TARPING SYSTEM

When deciding which Complete Kit to order, choose the part-numbered item below that best meets your trailer type and length. Each kit comes with standard features listed in the chart at the right.

Any change affects the cost of your system and is noted as an additional charge (+). If you have questions on options and upgrades, there is a complete list of photos and descriptions on pages 19-20. For more information or pricing, call 800.265.0823 (Canada) or 844.573.9322 (USA).

COMPLETE KITS Standard 102-Inch Trailer Width

P/N	TRAILER TYPE	TRAILER LENGTH
2000562	Straight Truck	12' to 15'
2000563	Straight Truck	16' to 19'
2000564	Straight Truck	20' to 26'
2000565	Straight Truck	27' to 33'
2000566	Flatbed	34' to 40'
2000567	Flatbed	41' to 48'
2000568	Flatbed	49' to 53'
2000569	Drop Deck	48'
2000570	Drop Deck	53'
2000571	Double Drop	48' to 53'

Tarps are fabricated, depending on the type of trailer configuration and length, in ShurTite's Classic system – one complete tarp – or our exclusive Magnum™ & GEN3™ systems, made up of individual panels attached to special aluminum extrusions. ShurTite's PVC-coated fabric is high gloss with a dual-side lacquered finish. The center panel skylight is made from white vinyl to allow natural light inside the cargo area.

STANDARD FEATURES AND OPTIONS

STANDARD FEATURES AND OPTIONS	
HEADBOARD	
Standard Aluminum	Standard
Flat Aluminum	+
FRONT LOCKS	
Manual-Ground Operated	Standard
Lok-Tite™ Electric Release - GEN3 ONLY	+
CHARGING OPTIONS - GEN3 ONLY	·
Cab Wire Kit	Standard
Trickle Charge Kit	+
	+
Solar Charge Kit	+
TRACK	Ct. L. L
High-Quality Aluminum - Up To 48'	Standard
TiteTrax™	+
Track Guard - Magnum™ Track	+
Folding Track Extension	+
WHEELS	
Maintenance-Free Wheel Assemblies	Standard
REAR DOOR/FLAP	
Rope & Pulley OR Crank	Standard
Aluminum Rear Doors	+
LIFTERS	
Hinged Lightweight Aluminum Assembly	Standard
Additional Lifts - For More Loading Clearance	+
BOWS	
Aluminum – 1-3/8" Inside Radius Corners	Standard
Aluminum - 1-3/6 mside Radius Comers	
	Standard
TENSIONING	Standard
TENSIONING Winding Brace	Standard
TENSIONING Winding Brace Lok-Tite™ - Gen3™ Rear Post w/Rachets	Standard +
TENSIONING Winding Brace Lok-Tite™ - Gen3™ Rear Post w/Rachets Pneumatic Lock Brace	Standard + +
TENSIONING Winding Brace Lok-Tite™ - Gen3™ Rear Post w/Rachets Pneumatic Lock Brace TARP OPTIONS	Standard + +
TENSIONING Winding Brace Lok-Tite™ - Gen3™ Rear Post w/Rachets Pneumatic Lock Brace TARP OPTIONS 22-Oz. Vinyl Tarp - Many Standard Color Options	Standard + + +
TENSIONING Winding Brace Lok-Tite™ - Gen3™ Rear Post w/Rachets Pneumatic Lock Brace TARP OPTIONS 22-Oz. Vinyl Tarp - Many Standard Color Options Skylight Roof	Standard + + + Standard
TENSIONING Winding Brace Lok-Tite™ - Gen3™ Rear Post w/Rachets Pneumatic Lock Brace TARP OPTIONS 22-Oz. Vinyl Tarp - Many Standard Color Options Skylight Roof Non-Standard Colors	Standard + + + Standard Standard +
TENSIONING Winding Brace Lok-Tite™ - Gen3™ Rear Post w/Rachets Pneumatic Lock Brace TARP OPTIONS 22-Oz. Vinyl Tarp - Many Standard Color Options Skylight Roof Non-Standard Colors Ink Graphics	Standard + + + Standard Standard + +
TENSIONING Winding Brace Lok-Tite™ - Gen3™ Rear Post w/Rachets Pneumatic Lock Brace TARP OPTIONS 22-Oz. Vinyl Tarp - Many Standard Color Options Skylight Roof Non-Standard Colors Ink Graphics Digital Graphics	Standard + + + Standard Standard +
TENSIONING Winding Brace Lok-Tite™ - Gen3™ Rear Post w/Rachets Pneumatic Lock Brace TARP OPTIONS 22-Oz. Vinyl Tarp - Many Standard Color Options Skylight Roof Non-Standard Colors Ink Graphics Digital Graphics INTERIORS	Standard + + + Standard Standard + +
TENSIONING Winding Brace Lok-Tite™ - Gen3™ Rear Post w/Rachets Pneumatic Lock Brace TARP OPTIONS 22-Oz. Vinyl Tarp - Many Standard Color Options Skylight Roof Non-Standard Colors Ink Graphics Digital Graphics INTERIORS Chain Box	Standard + + + Standard Standard + + +
TENSIONING Winding Brace Lok-Tite™ - Gen3™ Rear Post w/Rachets Pneumatic Lock Brace TARP OPTIONS 22-Oz. Vinyl Tarp - Many Standard Color Options Skylight Roof Non-Standard Colors Ink Graphics Digital Graphics INTERIORS Chain Box Dunnage Rack	Standard + + Standard Standard + + + +
TENSIONING Winding Brace Lok-Tite™ - Gen3™ Rear Post w/Rachets Pneumatic Lock Brace TARP OPTIONS 22-Oz. Vinyl Tarp - Many Standard Color Options Skylight Roof Non-Standard Colors Ink Graphics Digital Graphics INTERIORS Chain Box Dunnage Rack Inside Floodlights (2)	Standard + + + Standard Standard + + + +
TENSIONING Winding Brace Lok-Tite™ - Gen3™ Rear Post w/Rachets Pneumatic Lock Brace TARP OPTIONS 22-Oz. Vinyl Tarp - Many Standard Color Options Skylight Roof Non-Standard Colors Ink Graphics Digital Graphics INTERIORS Chain Box Dunnage Rack Inside Floodlights (2) Utility Shelf	Standard + + Standard Standard + + + +
TENSIONING Winding Brace Lok-Tite™ - Gen3™ Rear Post w/Rachets Pneumatic Lock Brace TARP OPTIONS 22-Oz. Vinyl Tarp - Many Standard Color Options Skylight Roof Non-Standard Colors Ink Graphics Digital Graphics INTERIORS Chain Box Dunnage Rack Inside Floodlights (2) Utility Shelf ACCESSORIES	Standard + + Standard Standard + + + +
TENSIONING Winding Brace Lok-Tite™ - Gen3™ Rear Post w/Rachets Pneumatic Lock Brace TARP OPTIONS 22-Oz. Vinyl Tarp - Many Standard Color Options Skylight Roof Non-Standard Colors Ink Graphics Digital Graphics INTERIORS Chain Box Dunnage Rack Inside Floodlights (2) Utility Shelf ACCESSORIES Rear Step - Passenger Side	Standard + + Standard Standard + + + +
TENSIONING Winding Brace Lok-Tite™ - Gen3™ Rear Post w/Rachets Pneumatic Lock Brace TARP OPTIONS 22-Oz. Vinyl Tarp - Many Standard Color Options Skylight Roof Non-Standard Colors Ink Graphics Digital Graphics INTERIORS Chain Box Dunnage Rack Inside Floodlights (2) Utility Shelf ACCESSORIES Rear Step - Passenger Side Rear Step - Driver Side	Standard + + Standard Standard + + + + + +
TENSIONING Winding Brace Lok-Tite™ - Gen3™ Rear Post w/Rachets Pneumatic Lock Brace TARP OPTIONS 22-Oz. Vinyl Tarp - Many Standard Color Options Skylight Roof Non-Standard Colors Ink Graphics Digital Graphics INTERIORS Chain Box Dunnage Rack Inside Floodlights (2) Utility Shelf ACCESSORIES Rear Step - Passenger Side Rear Step - Driver Side Front Build-Out - 8"	Standard + + Standard Standard + + + + + + + + + + + + + + + + +
TENSIONING Winding Brace Lok-Tite™ - Gen3™ Rear Post w/Rachets Pneumatic Lock Brace TARP OPTIONS 22-Oz. Vinyl Tarp - Many Standard Color Options Skylight Roof Non-Standard Colors Ink Graphics Digital Graphics INTERIORS Chain Box Dunnage Rack Inside Floodlights (2) Utility Shelf ACCESSORIES Rear Step - Passenger Side Rear Step - Driver Side Front Build-Out - 8" Stainless Steel Headboard Wrap	Standard + + + Standard Standard + + + + + + + + + + + + + + + + + + +
TENSIONING Winding Brace Lok-Tite™ - Gen3™ Rear Post w/Rachets Pneumatic Lock Brace TARP OPTIONS 22-Oz. Vinyl Tarp - Many Standard Color Options Skylight Roof Non-Standard Colors Ink Graphics Digital Graphics INTERIORS Chain Box Dunnage Rack Inside Floodlights (2) Utility Shelf ACCESSORIES Rear Step - Passenger Side Rear Step - Driver Side Front Build-Out - 8" Stainless Steel Headboard Wrap Stainless Steel Light Bars	Standard + + + Standard Standard + + + + + + + + + + + + + + + + + + +
TENSIONING Winding Brace Lok-Tite™ - Gen3™ Rear Post w/Rachets Pneumatic Lock Brace TARP OPTIONS 22-Oz. Vinyl Tarp - Many Standard Color Options Skylight Roof Non-Standard Colors Ink Graphics Digital Graphics INTERIORS Chain Box Dunnage Rack Inside Floodlights (2) Utility Shelf ACCESSORIES Rear Step - Passenger Side Rear Step - Driver Side Front Build-Out - 8" Stainless Steel Headboard Wrap Stainless Steel Light Bars Nose Cone - White or Black	Standard + + + + + + + + + + + + + + + + + + +
TENSIONING Winding Brace Lok-Tite™ - Gen3™ Rear Post w/Rachets Pneumatic Lock Brace TARP OPTIONS 22-Oz. Vinyl Tarp - Many Standard Color Options Skylight Roof Non-Standard Colors Ink Graphics Digital Graphics INTERIORS Chain Box Dunnage Rack Inside Floodlights (2) Utility Shelf ACCESSORIES Rear Step - Passenger Side Rear Step - Driver Side Front Build-Out - 8" Stainless Steel Headboard Wrap Stainless Steel Light Bars	Standard + + + Standard Standard + + + + + + + + + + + + + + + + + + +







Shur-Co® innovation combined with 25+ years of Roll-Tite experience brings you the new ShurTite™ Gen3™ retractable cover system! Patent-pending design gives you access to your load in less than 10 seconds, opens from the driver side front with the push of a button and rolls so much easier. The track is tougher and lighter, the bows are more rigid and the tarp tensions itself automatically!

GEN3™ FEATURES



DYNAMIC REAR TENSIONING

SET IT & FORGET IT! AUTOMATICALLY COMPENSATES FOR CHANGES

- Removable spring-loaded rear braces provide consistent tarp tension.
- Compensates for deck camber changes due to varying load weights.



NEW FLAT HEADBOARD DESIGN

MOUNTS ON JUST 3" OF DECK SPACE

- Slim modular design allows for quick & easy replacement of side covers and panels.
- Added reinforcements for increased stability.
- Requires just 3 inches of deck for mounting; combined with our already reduced foot print will give even more open deck space for loading & unloading.



TITETRAX™ TRACK SYSTEM

34% LIGHTER THAN MAGNUM™ TRACK - ROLLS EASIER, WON'T **COLLECT DEBRIS**

- More rigid bows = less movement during transport.
- More rugged track = less damage from lift truck impacts.
- Replaceable nylon wear strip.
- Aluminum light bar now accepts conspicuity tape & LED lights.



LOK-TITE™ FRONT ELECTRIC RELEASE

REMOVES TARP TENSION, RELEASES FRONT BOW FROM DRIVER SIDE

- Driver side operation.
- Simple push-button operation; no need to move to passenger side.
- Incredibly fast opening & rolling.

CAPTURES FRONT BOW & TENSIONS TARP DURING CLOSING

• Dual, high-torque electric motors close & lock system in under 10 seconds.









CLOSED

Tite[™] front electric release captures the front bow and tensions the tarp.

When fully closed, the Lok-Release the tarp tension by rotating the safety lever on the headboard and pressing the OPEN button.

Push tarp system/bows to the front or back of the trailer, sliding on the TiteTrax[™] track system.

OPEN

When fully open, bows take up less than 7' of deck space for a 48' trailer and less than 8' for a 53' trailer.





STRAIGHT TRUCK APPLICATIONS

A ShurTite[™] system is the ideal way to get the most versatility from straight trucks, tilt decks or utility trailers. Our in-house engineers can provide a solution for most applications, to make tarping easy.

The ShurTite[™] system for 8-foot to 33-foot straight trucks and utility trailers features a heavy-duty headboard solidly built from high-strength aluminum extrusions and 3/16-inch sheet.

GOOSENECK APPLICATIONS

Our ShurTite[™] systems are custom designed to accommodate whatever you might be hauling! Whether you're carrying construction supplies or antique tractors, our retractable tarps feature safe and easy operation.

If you're ready to cover your gooseneck trailer, this is the retractable tarp for you!









FLATBED APPLICATIONS

You get maximum clearance for overhead, rear end, or side loading! The 48-foot ShurTite™ kit compacts to just under 7 feet – the smallest open footprint in the industry. Even the 53-foot kit compacts to just under 8 feet.

ShurTite™ is all about accessibility. The tarping system for 48-foot to 53-foot flatbed trailers open from the front or rear and can be locked into place at any point along the system.

B-Train Applications Available. If you have a B-Train in combination of 20 to 26-foot flatbed and an additional 27 to 33-foot flatbed, we've got you covered. Be sure to fill out two flatbed measurement forms for each separate flatbed to ensure a proper fit.

GLASS-HAULER / SPECIALTY APPLICATIONS

Glass-hauling systems are designed with a specialty all-aluminum headboard and unique monorail system that mounts on top of the A-frame and opens from the rear.

The typical ShurTite[™] configuration for glass-hauler applications will add approximately 1,050 pounds to your trailer, making it a lightweight choice for your hauling application.









DROP-DECK APPLICATIONS

The ShurTite[™] system for drop-deck trailers is the only one in the industry that can clear either deck for maximum loading flexibility. Lower deck bows have a double set of wheels to transition to the top deck.

The lower deck tarp section will transition completely to the upper deck, leaving the entire lower deck open for loading. The upper deck tarp section will transition, along with the lower tarp section, all the way to the rear of the trailer.

Our unique front bow piggyback connector ties the front bow to lower intermediate bows, allowing the upper deck to be completely exposed. Modular construction of the bows minimizes downtime from accidental damage.

Inside height will accommodate most 20-foot and 40-foot containers, and the injection-molded aluminum corners with 1-3/8-inch radius maximize internal cube space. Extra lifters are also available for even more top-to-bottom clearance while opening or closing the system.

DOUBLE DROP-DECK APPLICATIONS

Lower deck bows come equipped with a triple set of wheels to transition to either front or rear raised decks. Drops must constitute a difference of 8 inches to completely transition system from front to rear.

The solidly built ShurTite™ system for 48-foot to 53-foot double drop-deck trailers offers the ultimate accessibility, opening from the front or rear, with a standard access door and center skylight for better daytime accessibility. Front and rear piggyback connectors tie the front and rear bows to the lower intermediate bows.

Inside height will accommodate most 20-foot and 40-foot containers. The patented extruded corner design gives you a full inside cube's worth of loading space.





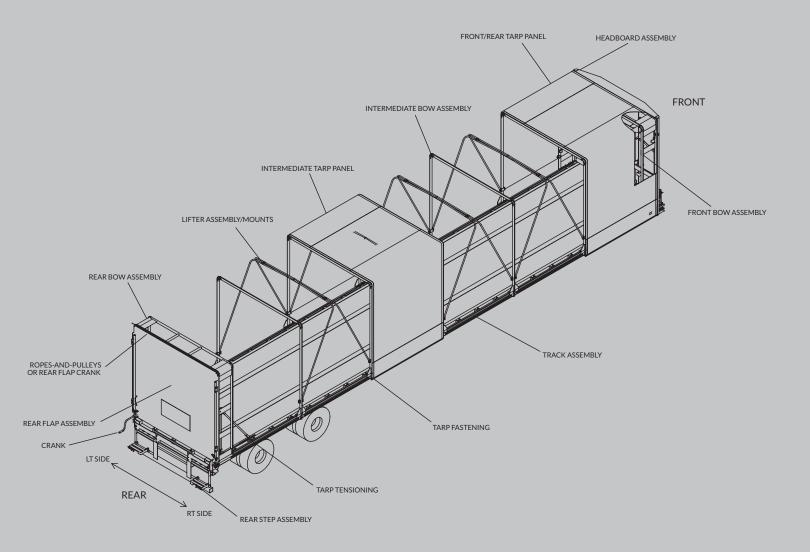
GENUINE SHURTITE™ REPLACEMENT PARTS

Genuine ShurTite™ replacement parts are proven to fit and function better. For quality performance, go with the name you can trust. Remember that utilizing non-Genuine parts voids your warranty. For more information, call our ShurTite™ distribution centers at 800.265.0823 (Canada) and 844.573.9322 (USA).

NOTE: Prices are subject to change without notice. All components other than standard may require a non-refundable engineering fee of \$75 and manufacturing fee of \$25. Call for details.

SYSTEM AND COMPONENT IDENTIFICATION

- 1) FOR TITETRAX™ AND MAGNUM™ SYSTEMS, get the serial number and job number from the aluminum tag located at eye level on the driver side of the headboard.
- 2) FOR CLASSIC SYSTEMS, get the last 5 digits of the trailer VIN number.
- 3) Fill out the measurement sheet (see pages 27-38) that most closely resembles your trailer/truck.





TARPS



DIGITAL GRAPHICS

- Additional visual potential for amazing tarp presentations
- Printed directly on the fabric
- Best choice for complicated designs and any full-color photographic design
- Flat price per design



HIGH-GLOSS FABRIC

- 40 colors available
- PVC-coated polyester, high-density weave
- UV and mildew resistant
- Multi-panel welded construction is reinforced at stress points



INK GRAPHICS

- Long-lasting, economical
- Primarily used for type and logo designs
- Stenciled directly on tarp in bold and basic designs
- Price is based on number of colors and number of panels



SKYLIGHT ROOF

- Standard on every tarp
- Bright white skylight panel runs full length of tarp
- Increases daytime visibility and lets extra light into cargo area
- Constructed from white vinyl

HIGH-GLOSS FABRIC COLORS

IN-STOCK COLORS				
008 - Transparent	119 - Brilliant Yellow	123 - Tan	143 - Light Ivory	168 - Zinc Yellow
221 - Orange	244 - Pure Orange	311 - Beaujolais	323 - Viola	356 - Red
537 - Gentian Blue	543 - Royal Blue	549 - Light Blue	566 - Cobalt Blue	590 - Navy Blue
619 - Lime	636 - Holland Green	679 - Moss Green	682 - Russian Green	705 - Light Gray
717 - Gray	763 - Pale Gray	830 - Chocolate	905 - Black	907 - White
911 - Silver				

SPECIAL-ORDER COLORS				
101 - Cosmos Yellow	107 - Broom Yellow	137 - Narcissus Yellow	141 - Pearl White	148 - Gold Yellow
170 - Warsteiner Yellow	175 - Chrome Yellow	206 - Deep Orange	290 - American Red	340-Coca Cola Red 2000
370 - Carmine Red	544 - Ultra Marine	557 - Ultra Blue	572 - Blue	602 - Brilliant Green
663 - Emerald Green	729 - Light Gray	746 - Gray White	788 - Mouse Gray	

^{*} The above colors may not reflect exact tarp color.

HEADBOARDS



MAGNUM™ STANDARD ALUMINUM HEADBOARD

- Aerodynamic 3/16-inch plated headboard
- Reinforced by vertical posts for additional strength
- Access door for easy entrance available at additional cost
- Comes standard with 2 corner marker lights
- Not compatible with Lok-Tite[™] design
- Takes up only 9 inches of deck space
- Bolted application with minimal welding



GEN3™ FLAT HEADBOARD

- Requires just 3 inches of deck space
- Slim modular design allows for quick and easy replacement of side covers and panels
- Access door for easy entrance available at additional cost
- Comes standard with 2 corner marker lights
- Lok-Tite™ electric tensioning
- Available with manual front lock
- Bolt-on installation with weldable gusset support



STAINLESS STEEL WRAP

- Standard aerodynamic headboard
- Mirror-finish stainless steel skin
- Increases system's sharp appearance
- Stands up better to corrosion
- Access door for easy entrance available at additional cost
- Comes standard with 2 corner marker lights
- Currently available for the Magnum[™] headboard, call for availablility on the GEN3[™] flat headboard.



NOSE CONE

- Add on to ShurTite's already aerodynamic headboard
- Allows additional fuel savings
- Available option for the GEN3[™] flat headboard

FRONT LOCKS



MANUAL FRONT LOCK

- Ground-operated sliding front lock assembly
- Integrated lever control allows system to be detached off headboard for increased loading versatility.
- \bullet Now an option for GEN3 $^{\text{\tiny TM}}$ flat headboard



LOK-TITE™ FRONT RELEASE (GEN3™)

- Driver side operation
- Simple push-button operation
- Dual, high-torque motors
- Close and lock system in under ten seconds



INTERIORS



CHAIN BOX

- Convenient, close-at-hand location
- Keeps cargo control items, like chains and binders, dry and clean



DUNNAGE RACK

- Easy-access storage for all types of dunnage material for over-the-road hauling
- Convenient location inside headboard



FLOODLIGHTS

- Illuminates deck space
- Necessity for night-time loading or in areas with poor lighting.
- Easily mounts to headboard.
- Set of two interior floodlights available
- Do not protrude into deck loading space



UTILITY SHELF


- Ideal for lightweight storage
- Provides accessible space for miscellaneous ropes, straps, and ratchets
- Working load limit of 25 lbs

CHARGING OPTIONS (GEN3™)



CAB WIRE KIT

- Trailer must be connected to truck to operate
- Standard charging option
- Independent of trailer's 7-pin plug



TRICKLE CHARGE KIT

- Charges battery from truck
- Needs truck to recharge the battery
- Pulls power off of trailer's 7-pin plug



SOLAR CHARGE KIT

- Charges battery from solar panel
- Does not need truck to operate
- No additional power plug required

TRACKS



MAGNUM™ TRACK

- Lightweight aluminum
- Flexes with trailer, resists side impact
- Removable air deflector repels debris
- Polymer insert prolongs track life
- Allows winch or strap use via rub rail
- Replaceable nylon wear strip



TITETRAX™

- New profile design eliminates trough and prevents debris from accumulating
- More rigid bows result in less movement during transport
- More rugged track reduces damage from lift truck impacts
- Replaceable nylon wear strip
- Aluminum light bar accepts conspicuity tape and LED lights
- Polymer insert prolongs track life



TRACK GUARD - MAGNUM™ TRACK


- Added safety measure against aggressive forklift drivers
- Quickly drops into position over track
- For use with Magnum[™] track



TRACK GUARD HOLDER - MAGNUM™ TRACK

- Securely holds track guard in upright position
- Facilitates easier access
- Organized storage when not in use
- Located within the headboard

WHEELS



MAINTENANCE-FREE WHEELS

- Maintenance-free 1-piece construction
- Durable and built for longer life
- Molded wheel-and-bearing assembly fabricated from nylon and deep groove ball bearings
- * Traditional Magnum™ track wheel assembly shown.



* TiteTrax™ track wheel assembly shown.

BOWS/LIFTERS




ALUMINUM BOW

- Tarp support of extruded aircraft-quality aluminum
- Standard heights of 72, 84, and 100 inches
- Modular bolted construction
- Lessens maintenance downtime with no-weld repairs



BOW CORNER

- Cast aluminum bow corners with a 1-3/8" inside radius to optimize loading capacity
- Easy to replace, reducing downtime repairs and costs



LIFTER

- Lightweight hinged lifter reduces droop when system is in open position
- Increased loading capacity
- Extra lifters are available for even more top-to-bottom clearance when opening and closing the system

EXTENSIONS



FOLDING TRACK EXTENSIONS

- Allows tarp system to be completely removed from deck space
- Optimal loading access and increased load flexibility



FRONT BUILD-OUT

- Sturdy 8-inch extension
- Connection fittings allow headboard to be mounted off deck to increase deck space
- Bottom is capped off to keep out debris around air lines

TENSIONING DEVICES



EXTERNAL/INTERNAL POSTS WITH RACHETS

 Flatbed completely exposed for flexible loading and unloading



WINDING BRACES

- Standard tensioning system
- Crank operated
- Allows for smooth and even tensioning from front to back



PNEUMATIC TENSIONING

- Permits system to open and close from front without opening the rear
- No strap or cranks



DYNAMIC REAR TENSIONING (GEN3™)

- Compensates for varying temperatures and camber changes as trailer load changes
- Removable spring-loaded rear brace
- Provide constant tarp tension

REAR STYLES



REAR STEP

- Safer, easier means of accessing the deck
- Can be used on either or both sides of trailer



ROPE- AND-PULLEY

- Convenient rope-and-pulley with lock bars to secure flap
- Bottom grommets aid tie-down
- Offers simple operation without using a crank handle





CRANK OPERATION

- Allows rear flap to be completely rolled up onto top of tarp for open loading space
- Rolls quickly for easy access to interior of trailer





OVER 90 BARS

- Aluminum heavy duty
- Quickly releases with bottom latch
- Can be used with either rope-and-pulley or crank



VELCRO

- Clean look
- Usually used with heavy digital graphics
- Can be used with either rope-and-pulley or crank



DOOR ASSEMBLY

- Solid aluminum doors
- Secure your load by locking doors

SUGGESTED INSTALLATION TOOL LIST

- 1. Aluminum Welder and/or Steel Welder (dependent on trailer make/model)
- 2. Circular/Skill Saw (to cut aluminum)
- 3. Hand Drill: 1/2" Chuck (3/8" chuck 1/2" drill shank must fit)
- 4. Grinder: Aluminum and/or Steel
- 5. Plasma Cutter (not an absolute necessity, but it helps)
- 6. Wire Brush (to clean welds)
- 7. Utility Knife (to cut track rubber)
- 8. Black Marker
- 9. Sliding Bar Clamps: 8-10 Pcs. (or 10-12 heavy vise grip locking pliers to mount track)
- 10. Impact Gun: 3/8" or 1/2" Drive (same as sockets)
- 11. Adjustable T-Square (to weld track tabs perpendicular to deck)
- 12. Carpenter Square or Level: 2' (to set headboard angle)
- 13. Measuring Tape
- 14. Hammer (to install tarp anchors)
- 15. Heavy Vise Grip w/Swivel Pads or C-Clamp (to install tarp anchors)
- 16. Caulk Gun (to seal headboard)
- 17. Pry Bar: 24" (to install tarp anchors)
- 18. Counter Sink: 1" 82° (for track bolts)
- 19. Rivet Gun: 3/16"
- 20. Pliers (to install tarp anchors)
- 21. Wire Strippers (to install headboard lights)
- 22. Side Cutters (to install headboard light wiring, cut straw for tarp anchor)
- 23. Hole Saw: 3" (to cut wheel access hole in track)
- 24. Hole Saw: 2-3/4" (to cut holes for any size trailer lights, front or rear)
- 25. Socket: 3/4"
- 26. Wrench: 3/4"
- 27. Wrench: 1/2" (to install rope and pulley over 90 bar latch)
- 28. Hex Key Socket: 7/32" 3/8" track bolt (for steel trailer)
- 29. Hex Key Socket: 5/16" 1/2" track bolt (for aluminum trailer)
- 30. Wrench: 9/16"
- 31. Socket: 9/16"
- 32. Drill Bit: 1/2"
- 33. Drill Bit: 3/8"
- 34. Screwdriver: Robertston #3 Black (to lock brace guide)
- 36. Drill Bit: 1/4" (to drill hole for tether)
- 37. Drill Bit: 13/64" (to install rivets)
- 38. Diagonal Brace: 2 Pieces, Minimum 8' Length wood 2x4, steel angle, aluminum angle (for headboard mounting angle)
- 39. Floor Jack (to mount track not an absolute necessity, but it helps)
- 40. Some Method of Bending Small Pieces of Aluminum or Steel



LOAD BINDERS • RUBBER STRAPS • TRANSPORT CHAINS

CARGO CONTROL

ShurTite™ offers a variety of cargo control products to help you secure your loads. Our cargo control products include:

Rhino Straps - These straps have increased abrasion resistance for use in areas with increased wear.

Winch Straps - Shur-Co[®] offers a full line of 2-inch, 3-inch or 4-inch winch straps. All are made from resin-coated polyester for minimum stretch and maximum wear resistance. These rugged straps provide the strength and durability demanded by flatbed tie-down requirements.

Ratchet Straps - All straps have an 18-inch fixed end as standard except for straps with chain anchors, which have a 30-inch fixed end.

Web Winders - These clamp to the trailer side rail to quickly wind straps for storage.

Corner Protectors - These protect both straps and cargo from damage. Choose from plastic, steel and rubber edge protectors or tarp guard corner protectors.

Tie-Downs - Choose from rubber rope, tarp straps, solid braid and tie-down rope.

G70 Transport Chains - For heavy haulers, chain comes in 5/16-inch or 3/8-inch with ratchet binder, lever binder or EZ-Pro® binder.

Winches, Bar and Tracks - Winches provide a method of securing cargo to flatbed trailers, rail cars or other vehicles. We offer a broad range of styles for use with 2-inch, 3-inch or 4-inch web straps, cables or any combination of the above. Visit our online catalog for Weld-On Winches, Portable Winches, Sliding Winches and Track, Bolt-On Winches, Storable Winches, Combination Winches and more. Shur-Co's product line of Porta-Winches™ and Porta-Anchors™ allow you to anchor straps securely and legally. They fit in the stake pockets quickly, easily and with no tools required.



WINCH STRAPS • LOAD PROTECTORS • SAFETY SIGNS/FLAGS







TRADITIONAL FLATBED TARPS

Order our in-stock steel and lumber tarps for convenience and fast delivery – available when time is of the essence but you don't want to pay for a custom tarp.

Standard features of our in-stock steel tarps are reinforced D-rings, hem with D-rings (no folds) and black web. D-rings are carefully positioned between the heavy-duty poly webbing and vinyl-coated tarp fabric, then Z-stitched into place for added strength and durability.

Standard features of our in-stock lumber tarps are a universal 9-foot wide flap, vertical row D-rings, black web and grab handles that are double stitched to prevent pullout. All D-rings and grommets are placed 24 inches on center.

In addition to our in-stock part numbered flatbed tarps, we can build custom flatbed tarps for whatever you are hauling. Our technical team and experienced tarp fabrication team can build whatever you want to your specification. From custom colors to custom drops and d-ring configurations, if you need it covered...we can build you a tarp. (Custom tarps require a minimum purchase quantity of 10 tarps and standard lead times do not apply. Call for quote.)

STRAIGHT TRUCK ORDER FORM

ShurTite™ tarps are custom-made to order and are non-returnable, so the correct physical measurements are essential for proper tarp fit. Be sure to provide all requested information or your order may be delayed. Do NOT use universal body or trailer sizes. Instead, use ACTUAL MEASUREMENTS provided in INCHES.

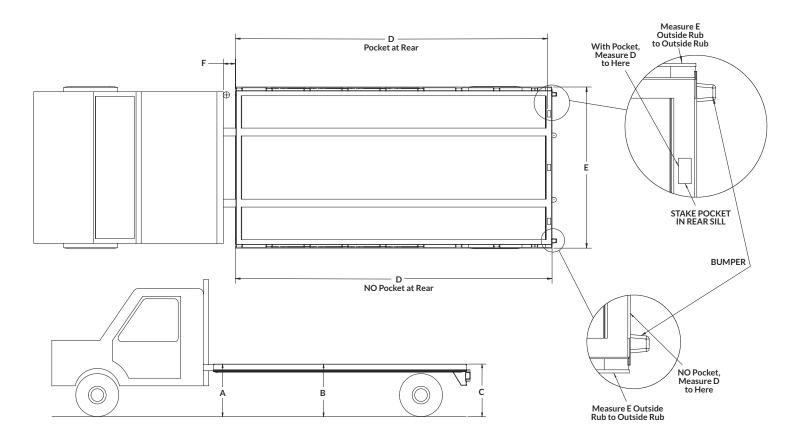
Use diagram below to help determine correct measurements for ordering. Trailer <u>MUST BE AIRED UP</u> and hooked to the truck or the fifth-wheel height set to 48" from the ground BEFORE taking measurements. Width of deck is from outside rub rail to outside rub rail. Additional information needed is noted on reverse side.

CONTACT INFORMATION

NAME	
ADDRESS	
CITY	STATE ZIP
PHONE	FAX
BOX/TRAILER MAKE	
MODEL	YEAR
TRAILER VIN # (Last 5 Digits)	
DOT NUMBER	

TRAILER DIMENSIONS

Α	FRONT HEIGHT
В	MID DECK HEIGHT
c	REAR DECK HEIGHT
D	DECK LENGTH
E	DECK WIDTH
F	CAB-TO-DECK LENGTH
RUB RAIL STEEL	ALUMINUM



I hereby certify that these measurements are accurate. I accept responsibility for any and all inaccurate measurements. I understand that I will be held financially responsible for any and all costs incurred with the production of my system based on these given measurements.

SIGNATURE	TITI F	

STRAIGHT TRUCK ORDER FORM

	TRACK:	□ MAGNUM	□ IIIEIRAX
STANDARD PARTS)			
EXTRA OPTIONS		HE	EADBOARD ADDITIONS
EXTRA LIFTERS			RE-USING HEADBOARD
QUAD LIFTERS			STAINLESS STEEL WRAP
REAR STEP	_		MAN DOOR
- PASSENGER SIDE S	TL OR ∐AL		CHAIN BOXES ☐ 1 OR ☐ 2
- DRIVER SIDE STL	OR AL		DUNNAGE RACKS ☐1 OR ☐2
FRONT BUILD-OUT - 8"			UTILITY TRAY
FOLDING TRACK EXTENSION	N		nose cone White or Black
TRACK GUARD (Magnum ONL)	0		INSIDE FLOOD LIGHTS
STAINLESS STEEL LIGHT BAR	2		ADDITIONAL HEADBOARD LIGHTS - 5 Total
TRAILER ADDITIONS		TA	\RP
☐ REUSING TRACK		•	COLOR
☐ LOWERING ADDITIONAL LIC	GHTS		GRAPHICS
- EXCLUDES CORNER, MA	RKER & ABS		
REMOVING OLD TARP SYST	EM	BA	ACK FLAP OPENING OPTIONS (Choose One)
ADDITIONAL TRAILER WORK	<	•	ROPE & PULLEY
			CRANK ARM
			ACK FLAP CLOSURE OPTIONS (Choose One)
		•	OVER 90° BARS
SYSTEM HEIGHT		•	VELCRO® WINGS
• 100" STANDARD (98" Inside He	eight)		
84" STANDARD (82" Inside Height	ght)	TE	NSIONING SYSTEM
• 72" STANDARD (70" Inside Hei	ght)	•	WINDING BRACE
OTHER			PNEUMATIC BRACE
			POST & RATCHET
ADDITIONAL NOTES			
SIGNATURE		ТІТІ	LE

GOOSENECK TRAILER ORDER FORM

ShurTite™ tarps are custom-made to order and are non-returnable, so the correct physical measurements are essential for proper tarp fit. Be sure to provide all requested information or your order may be delayed. Do NOT use universal body or trailer sizes. Instead, use ACTUAL MEASUREMENTS provided in INCHES.

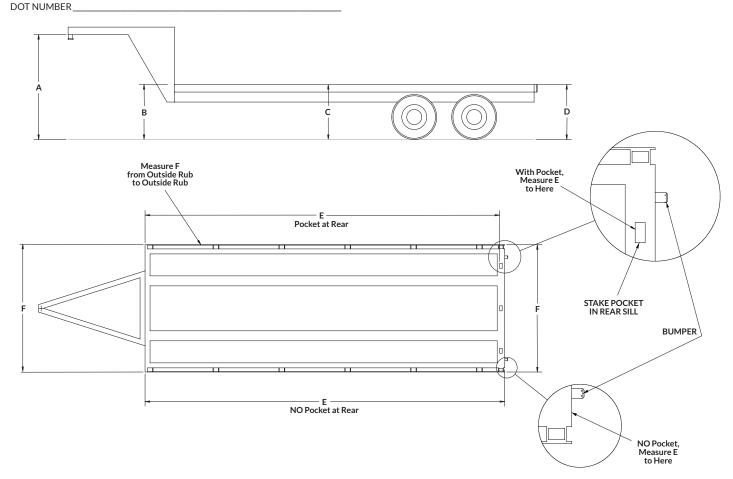
Use diagram below to help determine correct measurements for ordering. Trailer <u>MUST BE AIRED UP</u> and hooked to the truck or the fifth-wheel height set to 48" from the ground BEFORE taking measurements. Width of deck is from outside rub rail to outside rub rail. Additional information needed is noted on reverse side.

CONTACT INFORMATION

NAME ADDRESS EMAIL CITY STATE ZIP PHONE FAX BOX/TRAILER MAKE YEAR MODEL YEAR TRAILER VIN # (Last 5 Digits)

TRAILER DIMENSIONS

Α		FIFTH WHEEL HEIGH
В		FRONT DECK HEIGHT
c		MID DECK HEIGHT
D		REAR DECK HEIGHT
E		DECK LENGTH
F		DECK WIDTH
RUB RAIL	STEEL	ALUMINUM



I hereby certify that these measurements are accurate. I accept responsibility for any and all inaccurate measurements. I understand that I will be held financially responsible for any and all costs incurred with the production of my system based on these given measurements.

SIGNATURE	TITI F	

Rev. 11-20 | Page 2

GOOSENECK TRAILER ORDER FORM

	TRACK:	☐ MAGNUM	☐ TITETRAX™
(• S⊤⁄	andard Parts)		
	TRA OPTIONS		HEADBOARD ADDITIONS
	EXTRA LIFTERS		RE-USING HEADBOARD
	QUAD LIFTERS		STAINLESS STEEL WRAP
	REAR STEP		MAN DOOR
	- PASSENGER SIDE ☐ STL OR ☐ AL		☐ CHAIN BOXES ☐ 1 OR ☐ 2
	- DRIVER SIDE STL OR AL		☐ DUNNAGE RACKS ☐ 1 OR ☐ 2
	FOLDING TRACK EXTENSION		☐ UTILITY TRAY
	TRACK GUARD (Magnum ONLY)		☐ NOSE CONE ☐ WHITE OR ☐ BLACK
	STAINLESS STEEL LIGHT BAR		☐ INSIDE FLOOD LIGHTS
			ADDITIONAL HEADBOARD LIGHTS - 5 Total
TR	AILER ADDITIONS		
	REUSING TRACK		TARP
	LOWERING ADDITIONAL LIGHTS		COLOR
	- EXCLUDES CORNER, MARKER & ABS		GRAPHICS
	REMOVING OLD TARP SYSTEM		
	ADDITIONAL TRAILER WORK		BACK FLAP OPENING OPTIONS (Choose One)
			● ROPE & PULLEY
			● CRANK ARM
SY	STEM HEIGHT (Choose One)		BACK FLAP CLOSURE OPTIONS (Choose One)
•	100" STANDARD (98" Inside Height)		OVER 90° BARS
•	84" STANDARD (82" Inside Height)		● VELCRO [®] WINGS
•	72" STANDARD (70" Inside Height)		
	OTHER		TENSIONING SYSTEM
		•	● WINDING BRACE
			☐ PNEUMATIC BRACE
4 D.I	DITIONAL MOTES		☐ POST & RATCHET
ADI	DITIONAL NOTES		
SIGN	ATURE		TITLE

FLATBED TRAILER ORDER FORM

ShurTite™ tarps are custom-made to order and are non-returnable, so the correct physical measurements are essential for proper tarp fit. Be sure to provide all requested information or your order may be delayed. Do NOT use universal body or trailer sizes. Instead, use ACTUAL MEASUREMENTS provided in INCHES.

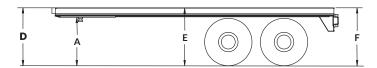
Use diagram below to help determine correct measurements for ordering. Trailer **MUST BE AIRED UP** and hooked to the truck or the fifth-wheel height set to 48" from the ground BEFORE taking measurements. Width of deck is from outside rub rail to outside rub rail. Additional information needed is noted on reverse side.

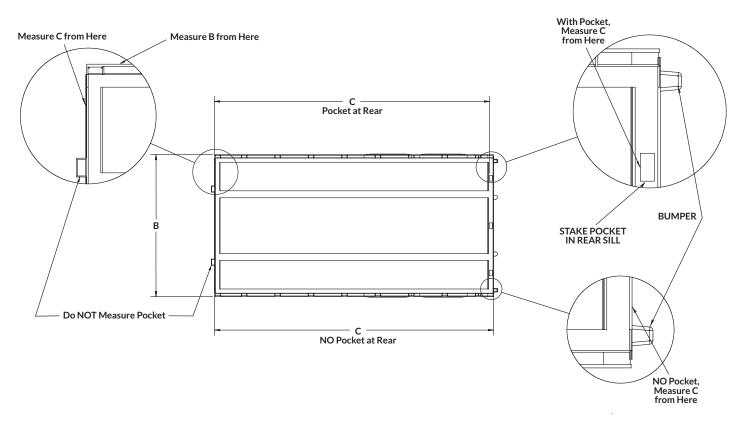
CONTACT INFORMATION

NAME		
ADDRESS		
EMAIL		
CITY	STATE	_ ZIP
PHONE	FAX	
BOX/TRAILER MAKE		
MODEL	YEAR	
TRAILER VIN # (Last 5 Digits)		
DOT NUMBER		

TRAILER DIMENSIONS

Α		_ FIFTH WHEEL
В	 	_ WIDTH
c	 	_ DECK LENGTH
D	 	_ FRONT HEIGHT
E	 	_ MID DECK HEIGHT
F		_ REAR HEIGHT
RUB RAIL	STEEL	☐ ALUMINUM





I hereby certify that these measurements are accurate. I accept responsibility for any and all inaccurate measurements. I understand that I will be held financially responsible for any and all costs incurred with the production of my system based on these given measurements.

SIGNATURE	TITLE	

FLATBED TRAILER ORDER FORM

	TRACK:	☐ MAGNUM	☐ TITETRAX™
(● STA	ANDARD PARTS)		
EX	TRA OPTIONS		HEADBOARD ADDITIONS
	EXTRA LIFTERS		RE-USING HEADBOARD
	QUAD LIFTERS		STAINLESS STEEL WRAP
	REAR STEP		MAN DOOR
	- PASSENGER SIDE □STL OR □AI	_	☐ CHAIN BOXES ☐ 1 OR ☐ 2
	- DRIVER SIDE ☐ STL OR ☐ AL		\square DUNNAGE RACKS \square 1 OR \square 2
	FRONT BUILD-OUT - 8"		UTILITY TRAY
	FOLDING TRACK EXTENSION		\square nose cone \square white or \square black
	TRACK GUARD (Magnum ONLY)		INSIDE FLOOD LIGHTS
	STAINLESS STEEL LIGHT BAR		ADDITIONAL HEADBOARD LIGHTS - 5 Total
TR	AILER ADDITIONS		TARP
	REUSING TRACK	•	COLOR
	LOWERING ADDITIONAL LIGHTS		GRAPHICS
	- EXCLUDES CORNER, MARKER & ABS		
	REMOVING OLD TARP SYSTEM		BACK FLAP OPENING OPTIONS (Choose One)
	ADDITIONAL TRAILER WORK	•	ROPE & PULLEY
		•	CRANK ARM
			BACK FLAP CLOSURE OPTIONS (Choose One)
SY	STEM HEIGHT (Choose One)	•	OVER 90° BARS
•	100" STANDARD (98" Inside Height)	•	VELCRO [®] WINGS
•	84" STANDARD (82" Inside Height)		
•	72" STANDARD (70" Inside Height)		TENSIONING SYSTEM
	OTHER	•	WINDING BRACE
			PNEUMATIC BRACE
			POST & RATCHET
AD	DITIONAL NOTES		
SIGN	IATURE	Т	ITLE

DROP DECK TRAILER ORDER FORM

ShurTite™ tarps are custom-made to order and are non-returnable, so the correct physical measurements are essential for proper tarp fit. Be sure to provide all requested information or your order may be delayed. Do NOT use universal body or trailer sizes. Instead, use ACTUAL MEASUREMENTS provided in INCHES.

Use diagram below to help determine correct measurements for ordering. Trailer **MUST BE AIRED UP** and hooked to the truck or the fifth-wheel height set to 48" from the ground BEFORE taking measurements. Width of deck is from outside rub rail to outside rub rail. Additional information needed is noted on reverse side.

TRAILER DIMENSIONS

CON.	LVCT	INE		$\Lambda \Lambda T$	ION
CON	IACI	IINE	UKI	/IAI	IUI

NAME	Α	_ FIFTH WHEEL
ADDRESS	В	_ DROP HEIGHT
EMAIL	c	_ TOP DECK REAR HEIGHT
CITY STATE ZIP	D	_ TOP DECK FRONT HEIGHT
PHONE FAX	E	_ LOWER DECK FRONT HEIGHT
BOX/TRAILER MAKE	F	_ LOWER DECK MID HEIGHT
MODEL YEAR	G	_ LOWER DECK REAR HEIGHT
TRAILER VIN # (Last 5 Digits)	Н	_ UPPER DECK WIDTH
DOT NUMBER		_ UPPER DECK LENGTH
↓	J	_ LOWER DECK LENGTH
В	к	_ LOWER DECK WIDTH
D A C E STRAIGHT F	d	_ TOTAL TRAILER LENGTH
DROP DROP	RUB RAIL STEEL	ALUMINUM
J J	Ī	
B		
B db	1	
SLOPED DROP () ()		
Measure H and K		With Pocket, Measure L and J
Measure L and I to Outside Rub to Outside Rub		to Here
	NO Pocket	
	J _	
	Pocket at Rear	
		STAKE POCKET IN REAR SILL
		IN REAR SILL
]
Do NOT Measure Pocket		BUMPER
<u> </u>		
	- L ———————————————————————————————————	
	- L 	NO Pocket,
	Pocket	Measure to Here

any and all costs incurred with the production of my system based on these given measurements.

I hereby certify that these measurements are accurate. I accept responsibility for any and all inaccurate measurements. I understand that I will be held financially responsible for

SIGNATURE	ナルナー に
SIGNATURE	

DROP DECK TRAILER ORDER FORM

TRACK:	□ MAGNUM □ IIIETRAX™
(◆ Standard Parts)	
EXTRA OPTIONS	HEADBOARD ADDITIONS
☐ EXTRA LIFTERS	RE-USING HEADBOARD
QUAD LIFTERS	STAINLESS STEEL WRAP
☐ REAR STEP	MAN DOOR
- PASSENGER SIDE ☐ STL OR ☐ AL	\square CHAIN BOXES \square 1 OR \square 2
- DRIVER SIDE ☐ STL OR ☐ AL	☐ DUNNAGE RACKS ☐ 1 OR ☐ 2
FRONT BUILD-OUT - 8"	☐ UTILITY TRAY
☐ FOLDING TRACK EXTENSION	☐ NOSE CONE ☐ WHITE OR ☐ BLACK
TRACK GUARD (Magnum ONLY)	☐ INSIDE FLOOD LIGHTS
STAINLESS STEEL LIGHT BAR	ADDITIONAL HEADBOARD LIGHTS - 5 Total
TRAILER ADDITIONS	TARP
REUSING TRACK	• COLOR
LOWERING ADDITIONAL LIGHTS	GRAPHICS
- EXCLUDES CORNER, MARKER & ABS	_
REMOVING OLD TARP SYSTEM	BACK FLAP OPENING OPTIONS (Choose One)
ADDITIONAL TRAILER WORK	● ROPE & PULLEY
	CRANK ARM
	BACK FLAP CLOSURE OPTIONS (Choose One)
	OVER 90° BARS
	● VELCRO® WINGS
SYSTEM HEIGHT	VELCRO WINGS
MAXIMUM HEIGHT	TENSIONING SYSTEM
REQUIRED HEIGHT	
OTHER	
	POST & RATCHET
ADDITIONAL NOTES	Tost a Michel
SIGNATURE	TITI E

DOUBLE DROP DECK TRAILER ORDER FORM

Rev. 11-20 | Page 1

ShurTite™ tarps are custom-made to order and are non-returnable, so the correct physical measurements are essential for proper tarp fit. Be sure to provide all requested information or your order may be delayed. Do NOT use universal body or trailer sizes. Instead, use ACTUAL MEASUREMENTS provided in INCHES.

Use diagram below to help determine correct measurements for ordering. Trailer MUST BE AIRED UP and hooked to the truck or the fifth-wheel height set to 48" from the ground BEFORE taking measurements. Width of deck is from outside rub rail to outside rub rail. Additional information needed is noted on reverse side.

CONTACT INFORMATION TRAILER DIMENSIONS NAME FIFTH WHEEL ADDRESS ___ **DROP HEIGHT** EMAIL___ TOP DECK REAR HEIGHT _____ STATE _____ ZIP _____ TOP DECK FRONT HEIGHT _____ FAX____ LOWER DECK FRONT HEIGHT BOX/TRAILER MAKE _____ LOWER DECK MID HEIGHT YEAR MODEL REAR DECK DROP TRAILER VIN # (Last 5 Digits) LOWER DECK REAR HEIGHT DOT NUMBER REAR DECK FRONT HEIGHT REAR DECK REAR HEIGHT REAR DECK WIDTH TOTAL TRAILER LENGTH FRONT DECK WIDTH FRONT DECK LENGTH MID DECK LENGTH (O) **REAR DECK LENGTH RUB RAIL** STEEL ALUMINUM With Pocket. Measure L and N Measure Kand M STAKE POCKET Measure L and P from Here Outside Rub to Outside Rub Pocket at Rear NO Pocket **BUMPER** -Do NOT Measure Pocket Pocket at Rear NO Pocket. Measure to Here Measure Kand M Outside Rub

TITLE _____ SIGNATURE_____

NO Pocket

I hereby certify that these measurements are accurate. I accept responsibility for any and all inaccurate measurements. I understand that I will be held financially responsible for

any and all costs incurred with the production of my system based on these given measurements.

to Outside Rub

Rev. 11-20 | Page 2

DOUBLE DROP DECK TRAILER ORDER FORM

	TRACK:	\square MAGNUM	☐ TITETRAX™
(• S	tandard Parts)		
EX	TRA OPTIONS		HEADBOARD ADDITIONS
	EXTRA LIFTERS		RE-USING HEADBOARD
	QUAD LIFTERS		STAINLESS STEEL WRAP
	REAR STEP		MAN DOOR
	- PASSENGER SIDE ☐ STL OR ☐ AL		☐ CHAIN BOXES ☐ 1 OR ☐ 2
	- DRIVER SIDE STL OR AL		☐ DUNNAGE RACKS ☐ 1 OR ☐ 2
	FRONT BUILD-OUT - 8"		☐ UTILITY TRAY
	FOLDING TRACK EXTENSION		□ NOSE CONE □WHITE OR □BLACK
	TRACK GUARD (Magnum ONLY)		☐ INSIDE FLOOD LIGHTS
	STAINLESS STEEL LIGHT BAR		ADDITIONAL HEADBOARD LIGHTS - 5 Total
TR	AILER ADDITIONS		TARP
П	REUSING TRACK		COLOR
	LOWERING ADDITIONAL LIGHTS		GRAPHICS
	- EXCLUDES CORNER, MARKER & ABS		
	REMOVING OLD TARP SYSTEM		BACK FLAP OPENING OPTIONS (Choose One)
	ADDITIONAL TRAILER WORK		■ ROPE & PULLEY
			● CRANK ARM
			BACK FLAP CLOSURE OPTIONS (Choose One)
			OVER 90° BARS
			● VELCRO® WINGS
SY	STEM HEIGHT		
	MAXIMUM HEIGHT		TENSIONING SYSTEM
	REQUIRED HEIGHT		● WINDING BRACE
	OTHER		PNEUMATIC BRACE
			☐ POST & RATCHET
ADE	DITIONAL NOTES		
SIGN	ATURE		TITLE

GEN 3™ FLATBED TRAILER ORDER FORM

Rev. 11-20 | Page 1

ShurTite™ tarps are custom-made to order and are non-returnable, so the correct physical measurements are essential for proper tarp fit. Be sure to provide all requested information or your order may be delayed. Do NOT use universal body or trailer sizes. Instead, use ACTUAL MEASUREMENTS provided in INCHES.

Use diagram below to help determine correct measurements for ordering. Trailer <u>MUST BE AIRED UP</u> and hooked to the truck or the fifth-wheel height set to 48" from the ground BEFORE taking measurements. Width of deck is from outside rub rail to outside rub rail. Additional information needed is noted on reverse side.

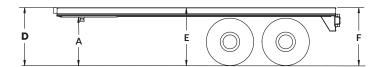
CONTACT INFORMATION

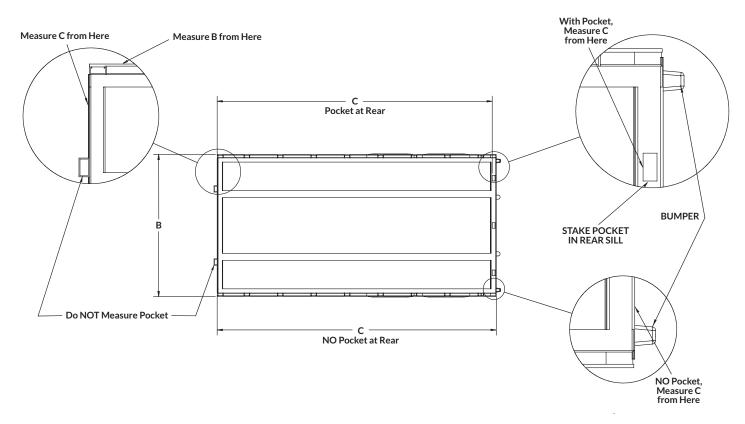
DOT NUMBER

NAME ADDRESS EMAIL CITY STATE ZIP PHONE FAX BOX/TRAILER MAKE YEAR MODEL YEAR TRAILER VIN # (Last 5 Digits)

TDAI	LED	DIA	4EN	CIC	14
TRAI	LEK	יווט	ΊĿΝ	SIC	כאנ

Α		FIFTH WHEEL
В		WIDTH
c		DECK LENGTH
D		FRONT HEIGHT
E		MID DECK HEIGH
F		REAR HEIGHT
RUB RAIL	STEEL	ALUMINUM





I hereby certify that these measurements are accurate. I accept responsibility for any and all inaccurate measurements. I understand that I will be held financially responsible for any and all costs incurred with the production of my system based on these given measurements.

SIGNATURE	TITLE	

Rev. 11-20 | Page 2

GEN 3™ FLATBED TRAILER ORDER FORM

(• STANDARD PARTS)

EXTRA OPTIONS	HEADBOARD ADDITIONS
☐ EXTRA LIFTERS	STAINLESS STEEL WRAP
QUAD LIFTERS	MAN DOOR
☐ REAR STEP	☐ CHAIN BOXES ☐ 1 OR ☐ 2
- PASSENGER SIDE STL OR AL	\square Dunnage racks \square 1 or \square 2
- DRIVER SIDE STL OR AL	☐ UTILITY TRAY
FRONT BUILD-OUT - 8"	☐ NOSE CONE ☐ WHITE OR ☐ BLACK
☐ FOLDING TRACK EXTENSION	☐ INSIDE FLOOD LIGHTS
STAINLESS STEEL LIGHT BAR	ADDITIONAL HEADBOARD LIGHTS - 5 Total
TRAILER ADDITIONS	TARP
LOWERING ADDITIONAL LIGHTS	• COLOR
- EXCLUDES CORNER, MARKER & ABS	GRAPHICS
REMOVING OLD TARP SYSTEM	
ADDITIONAL TRAILER WORK	BACK FLAP OPENING OPTIONS (Choose One)
	● ☐ ROPE & PULLEY
	● ☐ CRANK ARM
	BACK FLAP CLOSURE OPTIONS (Choose One)
SYSTEM HEIGHT (Choose One)	OVER 90° BARS
ACCHICTANIDADD (SOUR ALL LA	● VELCRO® WINGS
	VLLCRO® WINGS
_	ELECTRIC FRONT (Choose One)
• 72" STANDARD (70" Inside Height) OTHER	WIRED DIRECT
Office	BATTERY & SOLAR PANEL
	BATTERY & TRICKLE CHARGER
ADDITIONAL NOTES	BATTERT & TRICKLE CHARGER
CICNATURE	TITLE
SIGNATURE	TITLE

TERMS AND CONDITIONS

ORDERS

All orders are subject to written acceptance by Shur-Co® of Canada, ULC, 490 Elgin Street, Unit #2, Brantford, ON N3S 7P8. We are required by law to collect sales tax and FET taxes on products shipped to states where applicable. If tax exempt, a copy of your tax exempt certificate must accompany your order.

EXPEDITE/CANCELLATION/CHANGE FEES

In-stock parts orders placed by 10:00 a.m. (Central Time) normally ship the same day. (This varies with quantity/size of the order.) Standard lead time on tarps and hardware kits is generally five (5) to seven (7) working days; however, if you request that your order of tarps, hardware kits and/or complete tarp systems be expedited earlier than the normal lead time, there will be an extra charge of \$25. This fee is in addition to shipping and handling charges. Any change will generate an additional charge of \$25, and a cancellation will generate a 15% re-stocking fee. Lastly, once an order is in production, no changes can be made – it is then considered final. Remember – we have no control over delivery dates – only ship dates.

SHIPPING

All orders are shipped FOB from Shur-Co®, LLC, Yankton, SD; Caldwell, ID; Fort Dodge, IA; Decatur, IL; Ravenna, OH; West Fargo, ND; Brantford, Ontario, Canada. No full freight will be allowed and no prepaid shipment will be accepted unless quoted and approved in writing prior to acceptance of order. All shipments are made by the most reasonable means in accordance with size and weight of order, unless specific routing instructions are furnished by customer. Shipments are made daily via UPS and common carrier. Claims for shortages must be made within 10 days. All claims for damages or loss in transit must be made with the carrier. No collect calls will be accepted. To ensure delivery of orders, we need your full street address and phone number. When you receive your shipment, examine it carefully. Be sure that all cartons listed on the delivery sheet are present and accounted for. Large items, like steel tubing, may be packaged separately. If a carton is damaged, open it and inspect contents before signing for delivery. If merchandise is damaged, describe damage on delivery receipt. Failure on your part to document damaged or missing merchandise on delivery receipt re-leases carrier of liability; repair or replacement will be the customer's responsibility.

CREDIT TERMS

Shipments are made on a cash basis – no CODs. We accept VISA, MasterCard, wire (electronic) transfer and checks by mail. If paying by mail, orders will not ship until the check is in the bank.

WARRANTY

We warrant that all new products are free from defects in materials and workmanship.* Warranty is effective if products are properly installed and used for the purpose for which they were intended and applies to the original buyer only. Except as set forth above or as set forth in any product-specific warranty documentation, we make no other warranties

WARRANTY Continued

express or implied, including, but not limited to, warranties of merchant-ability or fitness for a particular use.

Returns for warranty must be accompanied by a Return Merchandise Authorization number (RMA#), obtained by calling Customer Service at 800.265.0823, and sent, with freight paid by us, to Shur-Co® of Canada, ULC, 490 Elgin Street, Unit #2, Brantford, ON N3S 7P8. All products returned without an RMA# will be refused. When we issue the RMA#, we will also issue a call tag to have UPS (or other freight company) pick up the product. COD warranty returns will not be accepted. We will pay no storage charges for a warranty product return prior to pickup by us or the freight company. If a warranty product return is scheduled to be picked up by us, we will do so at our earliest convenience.

If the product returned is found, in our judgment, to be defective in material or workmanship, our obligation under this warranty is limited to repair or replacement of the product, which will be made by us. Re-pair or replacement will be at our discretion, with replacements being made using current products performing the equivalent function. Labor charges other than those incurred at our factory or company-owned service location (see back cover for list of facilities), including, but not limited to, any labor to install a repaired or replacement product, are not covered under this warranty. All expenses associated with delivering defective products to our factory and delivering repaired or replace-ment products from our factory to the owner will be paid by us.

If the product returned is found, in our judgment, to be non-warrantable, the owner will be contacted to authorize repair, the purchase of a replacement product or return of the product, all of which will be at the owner's expense. Payment authorization must be received by us before any non-warrantable product is repaired, replaced or returned. All expenses associated with delivering the repaired non-warrantable product, a replacement product or the non-warrantable product from our factory to the owner will be paid by the owner.

In no event will we be liable for damages of any kind to person, product or property, including, but not limited to, indirect, incidental, special, consequential or punitive damages, or damages for loss of profits or revenue, even if we have been advised of the possibility of such damages. There are no warranties for used products or products that have been repaired, altered, modified or subjected to misuse, negligence or accident. We will not repair or replace products that fail or malfunction due to ordinary wear and tear, except as expressly provided in a product-specific warranty. The use of non-Shur-Co®, LLC parts in conjunction with our products will void the product warranty.

*Certain products have specific warranties that differ from this warranty, i.e. motors and electronics. Product-specific warranty documentation is available. In the event of a conflict between this warranty and a product-specific one, the product-specific warranty will govern. SEE A COMPLETE LISTING OF SHUR-CO®, LLC WARRANTIES ON OUR WEBSITE: https://www.shurco.com/support/warranties.

RETURN POLICY

All sales are final. See WARRANTY section at left and above for information on warranty returns.

NOTE: No person is authorized to modify the foregoing conditions of sale whatsoever. All prices, product listings, sizes, weights and manufacturing details in this catalog are subject to change without notice.

NOTES

NOTES

ShurTite™ Service Centers

SHUR-CO® of CANADA 490 Elgin St., Unit #2 Brantford, ON N3X7P8 800.265.0823 FAX: 519.751.3997

> SHUR-CO® of ILLINOIS 3993 E. Mueller Ave., Decatur 866.356.0246 FAX: 217.877.827

> > SHUR-CO[®] of NORTH DAKOTA 1746 4th Ave. NW, Fargo **877.868.4488** FAX: 701.277.1283

> > > SHUR-CO® of OHIO 4676 Lynn Rd., Rootstown 866.356.0242 FAX: 330.297.5599

> > > > SHUR-CO[®] of IDAHO 921 Garber St., Caldwell **208.455.1046**

> > > > > Corporate Offices/Outlet Store SHUR-CO® of SOUTH DAKOTA 2309 Shur-Lok St., Yankton 800.474.8756 FAX: 605.665.0501

> > > > > > SHUR-CO® of VERMILLION 1212 N. Norbeck St. **605.658.1020** FAX:605.658.1022

Contact us to find the Authorized Shur-Co[®] Dealer nearest you!



www.shurtite.com